

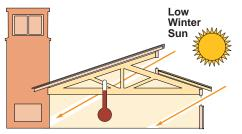
Lighting

The primary source of light in the Visitor Center is daylight. The building's energy management computer adjusts electric light as needed. No incandescent or halogen lights are used—T-8 fluorescent lamps and compact-fluorescent lamps are much more energy efficient. The exit signs provide a gentle glow with solid-state LED technology that also consumes very little energy.

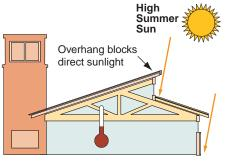
Windows

Clerestory windows are part of the lighting system as well as a part of the heating and cooling systems. Computer simulations helped size the windows to collect the right amount of light. The sun enters in the winter, helping to keep the space heated (passive solar heating), and overhangs shade the glass from the high summer sun. A low-e coating on the glass reduces heat loss from the building while allowing light and heat to enter.

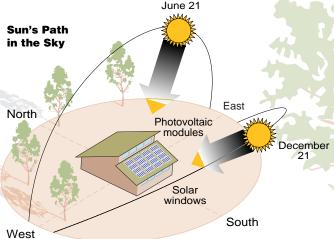
The Visitor Center was designed to block the west windows from the summer sun. These windows are made from glass that diverts the sun's heat. A tree canopy also minimizes heat gain on summer afternoons.



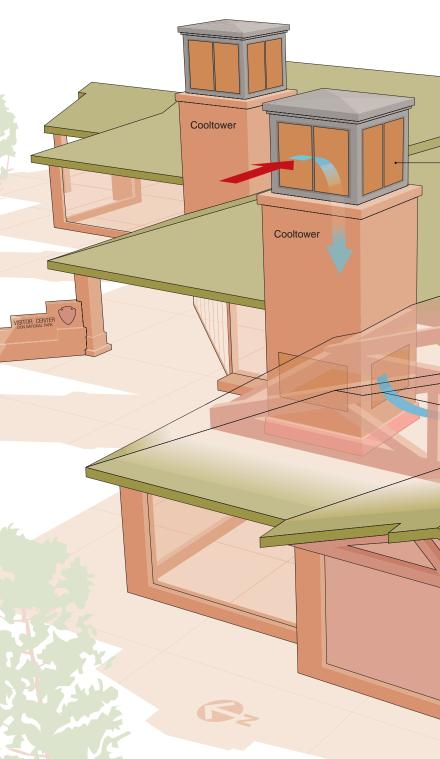
South windows accept direct sunlight to light and warm the building interior



Indirect sunlight lights the building interior without warming it



Low-energy design and renewable energy at Zion Visitor Center



Energy-Efficient Landscaping

Landscaping, including shade structures and existing trees, creates an extension of the Visitor Center. These outdoor "rooms" for permanent displays allow for a smaller building design as well as lower capital and operation costs. Irrigation ditches provide most of the water needed for landscaping, saving pumping energy and water treatment.

Insulation

Evaporative

Pads

The building is well insulated, designed to use 70% less energy than a typical building without costing more to build. The roof is made of structural-insulated panels. These panels sandwich a layer of rigid foam insulation between sheets of oriented strand board. The panels are tighter than standard frame construction insulation systems, keeping heat out of the building in summer and in the building in winter.

Vatural

/entilation

Trombe Wall: Glass

Black Selective Coating

Masonry

circulation gap ceiling The building also has foam insulation in wall cavities and insulated windows.

Clerestory

Windows

Natural Ventilation

The high clerestory windows help cool the Visitor Center by allowing hot air to escape while low windows near the doors allow cool air in. The building's energy management computer controls operation of the clerestory windows.

Passive Down-Draft Cooltowers

When natural ventilation is not adequate, cooltowers help bring the indoor temperature down. Water sprayed on pads at the top of the towers evaporates, cooling the air. The cool, dense air "falls" through the tower and exits through the large openings at the bottom of the towers. The building's energy management computer controls the size of the openings at the bottom of the tower and can direct the cool air into the building, onto the patio, or both.

Heating

Photovoltaic

Panels

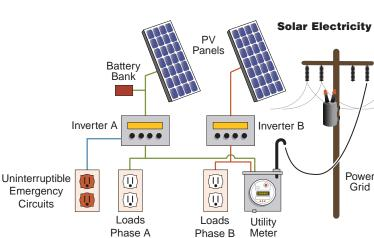
1-inch air

The Trombe wall provides most of the heating for the building. Heat from the sun is trapped between a pane of glass and a black selective coating. A masonry wall stores the heat for release into the building later in the day. Surface temperature of the inside of the Trombe wall can often reach 100°F (38°C). This warm surface provides radiant comfort to the visitors. When the sun is not shining, radiant ceiling panels provide heat.

Photovoltaics

Efficient design of the building eliminated large electric loads minimal lights and no air-conditioning. Photovoltaic panels (7,200 watts) on the south roof provide the majority of the electricity needed by the building. Excess power is sold back to the power company for use elsewhere.

Some of the energy is stored in batteries. When the utility cannot provide power, the batteries provide power for "normal" daytime use. Using photovoltaics in combination with utility power results in a highly reliable power source.



Energy Management Computer

A computer ensures that all the energy-efficient features work together, collects weather data, and makes energy decisions about the building. It controls the cooltowers, radiant ceiling panels, lighting, and windows.

Buildings for the 21st Century


Buildings that are more energy efficient, comfortable, and affordable ...that's the goal of DOE's Office of Building Technology, State and Community Programs (BTS). To accelerate the development and wide application of energy efficiency measures, BTS:

- Conducts R&D on technologies and concepts for energy efficiency, working closely with the building industry and with manufacturers of materials, equipment, and appliances
- Promotes energy/money saving opportunities to both builders and buyers of homes and commercial buildings
- Works with state and local regulatory groups to improve building codes, appliance standards, and guidelines for efficient energy use
- Provides support and grants to states and communities for deployment of energy-efficient technologies and practices.



UILDING TECHNOLOGY

OFFICE OF ENERGY EFFICIENCY AND RENEWABLE ENERGY

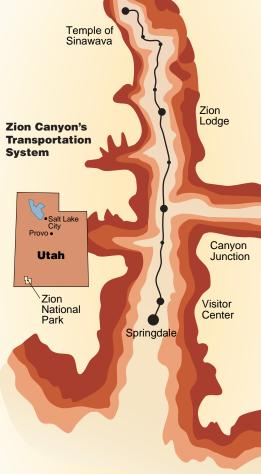


Zion National Park's new transportation system relieves congestion and protects the park.

Transportation: The Key to Protecting the Park

he first automobile road was built into the park in 1917, allowing 1,000 people a year to visit Zion. Today, more than 2.5 million visitors see the park annually. Because Zion exists in a narrow canyon, automobile traffic causes air and noise pollution as well as congestion that is detrimental to the park's resources and visitor experience.

As part of redesigning the visitors' experience, transportation of the park's visitors was an integral part of the plan. Clean-running propane buses were designed to shuttle visitors to nine stops in Zion Canyon and six stops in the town of Springdale, Utah. Visitors are asked to leave their vehicles at parking facilities outside the park. The buses dramatically reduce automobile traffic in the park, protecting the park and providing a pleasant experience for visitors.



Contacts

U.S. Department of Energy

Energy Efficiency and Renewable Energy Clearinghouse (EREC) 1-800-DOE-3732

www.eren.doe.gov

Office of Building Technology, State and Community Programs www.eren.doe.gov/buildings/highperformance

Green Energy Parks Program www.eren.doe.gov/femp/techassist/ greenparks.html

National Renewable Energy Laboratory

Center for Buildings and Thermal Systems www.nrel.gov/buildings/highperformance

U.S. National Park Service

Zion National Park www.nps.gov/zion



Produced for the U.S. Department of Energy by the National Renewable Energy Laboratory, a DOE national laboratory

DOE/GO-102000-1061 Revised August 2000

Photo Credits: large cover and back-Robb Williamson, www.williamsonimages.com/PIX09221 and PIX09222; cover inset-Paul Torcellini, NREL/PIX09128



Printed with a renewable-source ink on paper containing at least 50% wastepaper, including 20% postconsumer waste